Basic Experimental Designs

- Between-groups design
 - Each subject only does one variant of the experiment
 - There are at least 2 groups to isolate effect of manipulation:
 - Treatment group and control group
 - + No practice effects across variants
 - Good for tasks that are simple and involve limited cognitive processes, e.g., tapping, dragging, or visual search
 - But: requires more users

- Within-groups design
- Each subject does all variants of the experiment
 - + Fewer users required, individual differences canceled out
 - Good for complex tasks, e.g., typing, reading, composition, problem solving
 - But: practice effects may occur

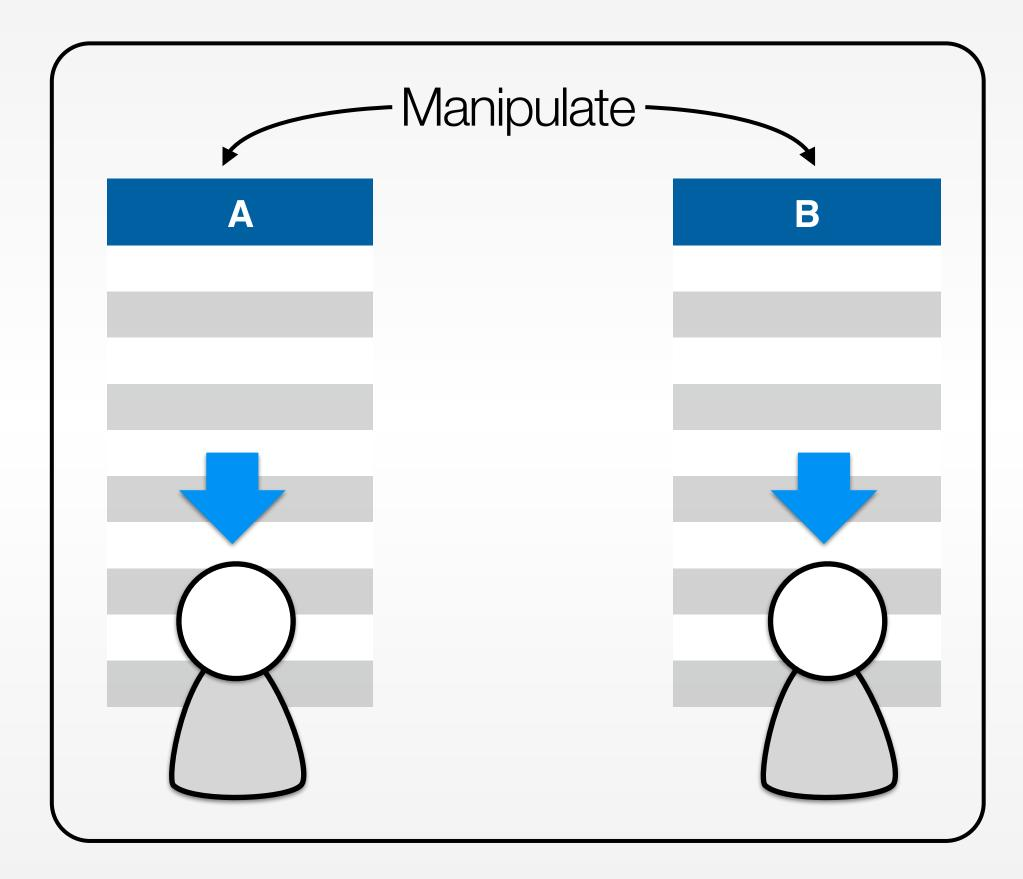




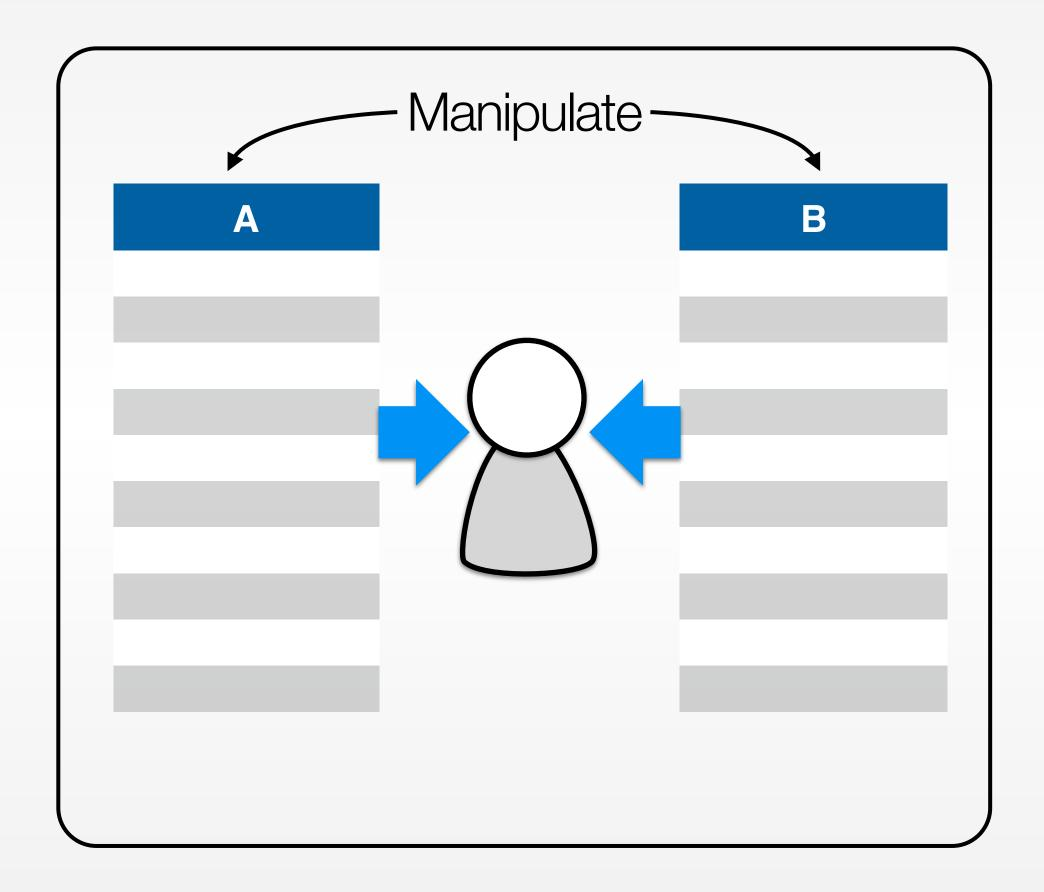




Basic Experimental Designs



Between-groups design



Within-groups design



Order Effects

- Within-groups design
- The behavior may be influenced by experience that occurred earlier in the sequence
- Carryover effects: changes caused by the lingering aftereffects of an earlier treatment condition.
 - E.g., testing the first condition causes users finger to hurt, degrading their performance in the second condition
- Progressive error: changes that are related to general experience in the study but unrelated to specific treatments
 - Practice effects and fatigue
 - E.g., the experiment takes too long overall







- Use every possible order of treatments with an equal number of individual participants
- Latin Square
 - Each condition appears at each ordinal position
 - Each condition precedes and follows each condition one time
 - Example: six treatments: A, B, C, D, E, F

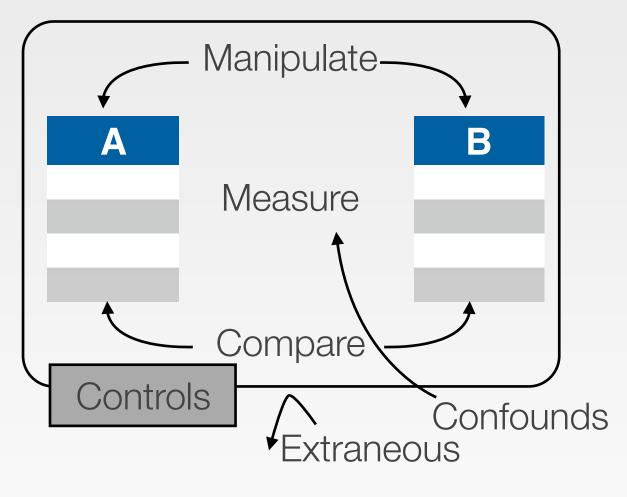




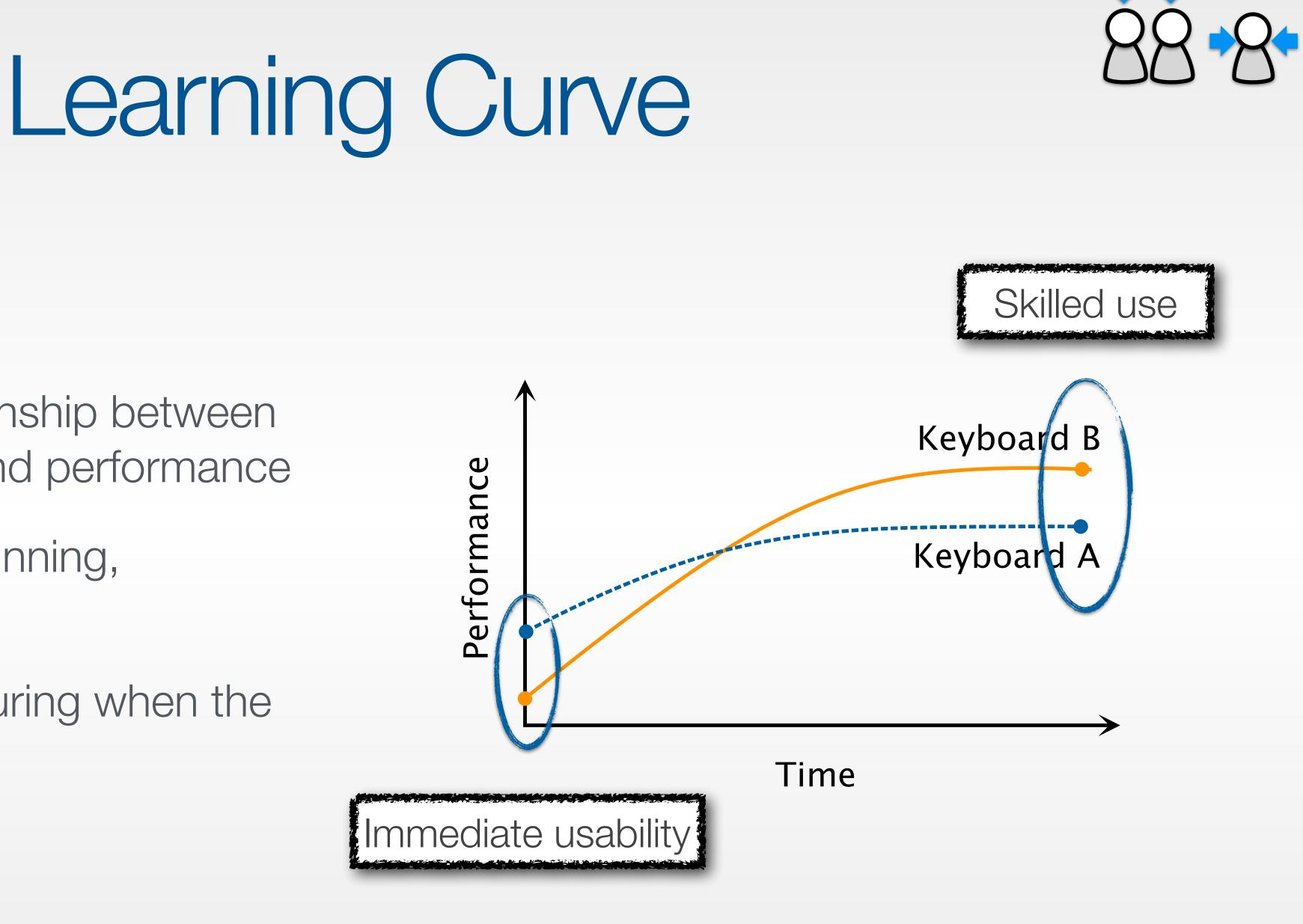
В F Ε D A С В А Ε 2 D Ε З В D Α 4 А Б 5 В F E A 6 С В F Ε A \cup







- Learning curve: relationship between experience (or time) and performance
- Rapid raise at the beginning, followed by a plateau
- In general, start measuring when the learning effect is gone!







- For text entry research, describe one reason to choose a
 - Within-group design
 - Between-groups design

Exercise #1





Experimental Design in Text Entry Research

- Usually preferred: within-group design
 - Minimizes confounding effects from the behavioral differences between participants
- Sometimes, we need a between-groups design
 - E.g., when testing whether a keyboard favors users with right-handedness over those with left-handedness
 - When there are interferences between conditions, e.g., different keyboard layouts on the same hardware





Criteria for a Good Paper

- Contribution: What new insight does it bring to the field?
- Benefits: What can one learn from this / do with this?
- Novelty: Prior publications?
- Validity: Are the claims properly backed up?
- Applicability: How good does the paper match the likely audience?
- Format: Readability and clarity



Structure of a (CHI) Review

- Overall rating: 1: definite reject 5: definite accept
- Short summary of the contributions and benefits
 - "This paper presents... (who) will benefit from (what)"
- Concerns
 - Originality
 - Validity
 - Clarity
- Suggestions for improvement
- Reviewer's expertise: 1: no knowledge 4 expert





Reviewing Checklist

- Recommending accept
 - Convince yourself that it has no serious defects
 - Convince the editor that it is of an acceptable standard, by explaining why it is original, valid, and clear
 - List the changes that should be made before it appears in print
 - Where possible: indicating not just what to change but what to change it to
 - Take reasonable care in checking details, e..g, mathematics, formulas, and bibliography
- Recommending reject
 - Clearly explain the faults and, where possible, discuss how they could be rectified
 - Indicate which parts of the work are of value and which should be discarded
 - Check the paper to a reasonable level of detail
 From Writing for Computer Science (Zobel, 2004)

Prof. Jan Borchers: Current Topics in Media Computing and HCI (SS 17)



Reviewing Checklist

- Always do the following in either case
 - Provide good references with which the authors should be familiar
 - Ask yourself whether your comments are fair, specific, and polite
 - Be honest about your limitations as a referee of that paper
 - Check your review carefully as you would check one of your own papers prior to submission

From Writing for Computer Science (Zobel, 2004)

